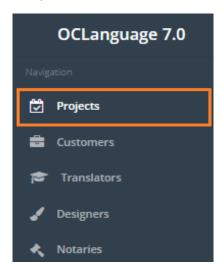
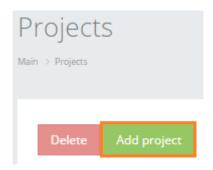
## 7.16. How to add a new oral translation project

To create a new oral translation project do the following steps:

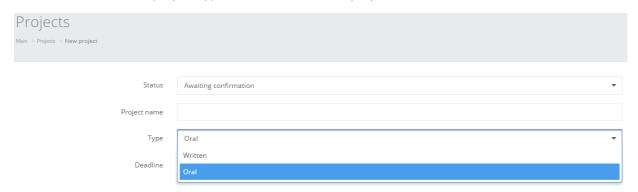
1. Under the main menu click "Projects".



Click "Add project".



Choose the translation project type "Oral" and fill in the project data.



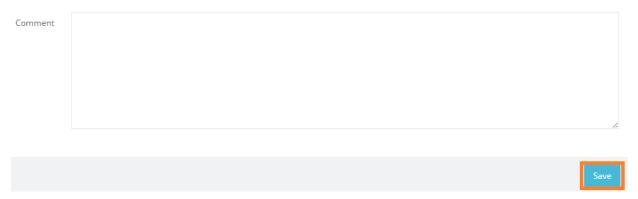
All fields from the project registration window are revealed in the table below.

Field	Description
Status	Project can be in one of below stated
	statuses:
	Awaiting confirmation
	In progress
	Issued invoice
	Paid

	Cancelled
	Delivered
	Evaluating
	Finished
	Achieved.
	! All project statuses are set up manually.
	None of them are changes automatically.
	Which means user should maintain correct
	project status by himself.
Project name	Project name
Туре	Oral/written translation project
Deadline	General deadline of project submission to
	the Customer
Customer's confirmation	Check the box, if the Customer has
	confirmed the translation
Translation performed in accordance with	Check the box to approve the statement
requests	above. Relevant, if the Customer sets up
	specific requirements that have to be met
Customer	Specify the Customer name
Manager	Specify the manager name
Translation type	Specify the oral translation type:
	<ul> <li>Simultaneous</li> </ul>
	Consecutive
	Whisper.
Country	Specify the country where the translation
	project will take place
Address	Specify the address, where the translation
	project will take place
Date and time	Specify date and time information of the
	oral translation
Translation equipment	Specify the project data, that is related to its
	execution:
	Materials (upload documents
	relevant to oral translation project)
	<ul> <li>Vendor (vendor name, who is</li> </ul>
	supposed to handle the translation)
	<ul> <li>Sum (total budget of project).</li> </ul>
Budget	Project budget
Advance payment	Amount of advance payment required from
, ,	the Customer
Discount	Specify discount for particular project
Payment method	Specify the payment method. Check the
,	box, if any of payment methods are relevant
	to project:
	• Cash
	Receipt
	Invoice
	Free of charge.
Transport expenses	Amount of transport expenses incurred
Transport expenses	Autount of transport expenses incurred

Accommodation expenses	Amount of accommodation expenses
	incurred
Comments	Additional comments related to the
	translation project

3. Click "Save" to finish the creation of a new oral translation project.



Once the user has saved the project, the system automatically opens the general management window with options of adding new tasks, creating invoices and agreements.

